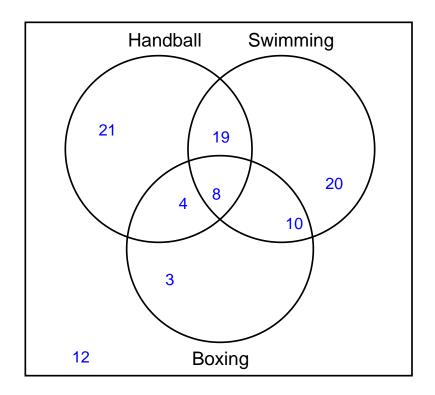
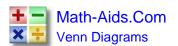
Name :	Score :
Taachar ·	Date ·

Answer the Questions Based on the Venn Diagram

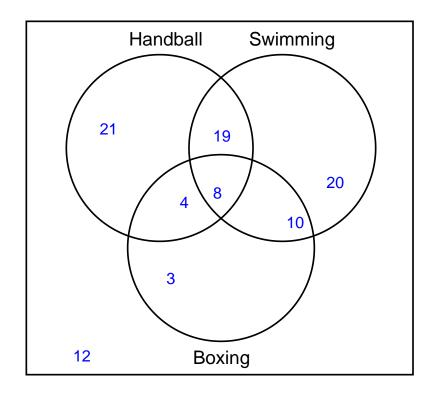


- 1) How many students like both Handball and Swimming? _____
- 2) How many students do not like both Handball and Swimming? _____
- 3) How many students do not like either Handball or Boxing? ____
- 4) How many students like Swimming or Boxing? _____
- 5) How many students do not like either Swimming or Boxing? ____
- 6) How many students like both Handball and Boxing but not Swimming? _____
- 7) How many students like both Handball and Boxing? _____
- 8) How many students like Handball or Boxing?
- 9) How many students only like Handball?
- 10) How many students do not like both Handball and Boxing? ____



Name :	Score :	Score:
Teacher ·	Date ·	

Answer the Questions Based on the Venn Diagram



- 1) How many students like both Handball and Swimming? 27
- 2) How many students do not like both Handball and Swimming? 70
- 3) How many students do not like either Handball or Boxing? 32
- 4) How many students like Swimming or Boxing? 64
- 5) How many students do not like either Swimming or Boxing? 33
- 6) How many students like both Handball and Boxing but not Swimming? 4
- 7) How many students like both Handball and Boxing? 12
- 8) How many students like Handball or Boxing? 65
- 9) How many students only like Handball? 21
- 10) How many students do not like both Handball and Boxing? 85

