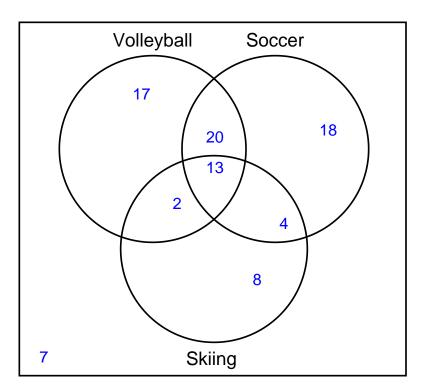
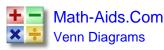
Name : _	 Score :	
Teacher :	 Date :	

Answer the Questions Based on the Venn Diagram

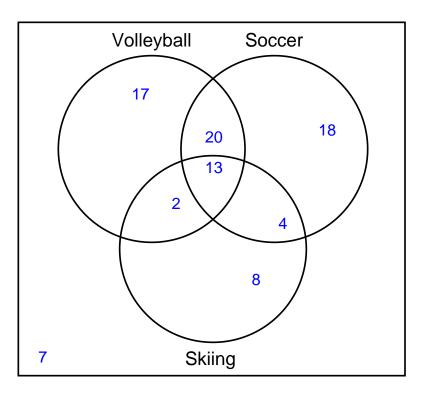


- 1) How many students like Soccer or Skiing but not Volleyball ? _____
- 2) How many students do not like both Soccer and Skiing ? _____
- 3) How many students only like Volleyball ? _____
- 4) How many students like both Soccer and Skiing but not Volleyball ? _____
- 5) How many students like both Volleyball and Skiing ? _____
- 6) How many students do not like either Volleyball or Soccer?
- 7) How many students like both Soccer and Skiing ? _____
- 8) How many students like Volleyball or Skiing but not Soccer?
- 9) How many students do not like both Volleyball and Skiing ? _____
- 10) How many students like Volleyball or Soccer ? _____



Name : _	 Score :	
Teacher :	 Date :	

Answer the Questions Based on the Venn Diagram



- 1) How many students like Soccer or Skiing but not Volleyball ? 30
- 2) How many students do not like both Soccer and Skiing? 72
- 3) How many students only like Volleyball ? <u>17</u>
- 4) How many students like both Soccer and Skiing but not Volleyball ? 4
- 5) How many students like both Volleyball and Skiing? <u>15</u>
- 6) How many students do not like either Volleyball or Soccer? 15
- 7) How many students like both Soccer and Skiing ? 17____
- 8) How many students like Volleyball or Skiing but not Soccer ? 27
- 9) How many students do not like both Volleyball and Skiing? 74
- 10) How many students like Volleyball or Soccer ? 74_

